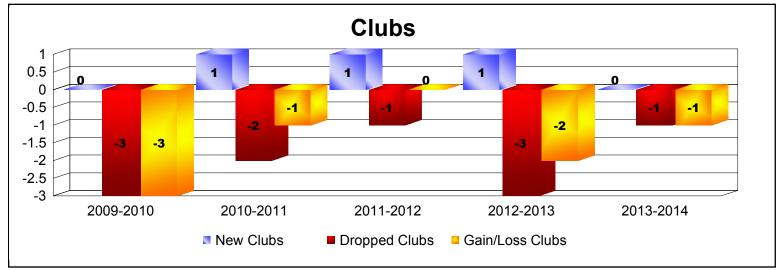
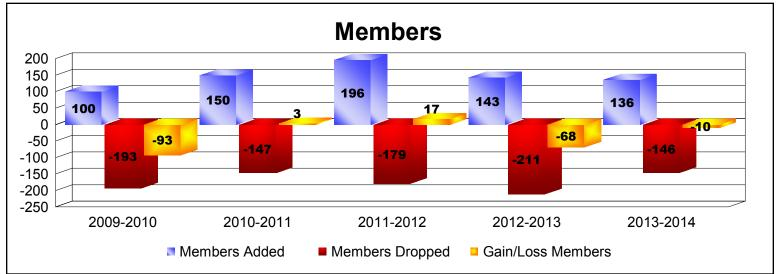
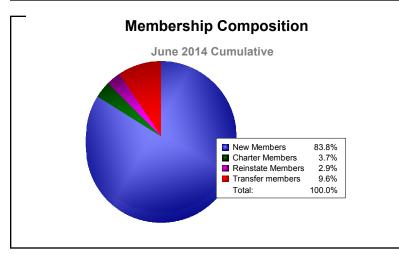
District 8 S

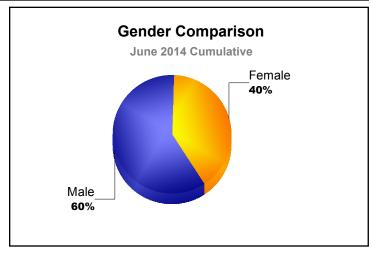
As of June 2014 Cumulative

Year	New Clubs	Dropped Clubs	Gain/ Loss Clubs	New Members	Charter Members	Reinstate Members	Transfer Members	Total Member Added	Total Members Dropped	Gain/ Loss Members
2009-2010	0	-3	-3	88	0	4	8	100	-193	-93
2010-2011	1	-2	-1	67	62	7	14	150	-147	3
2011-2012	1	-1	0	125	58	2	11	196	-179	17
2012-2013	1	-3	-2	92	42	5	4	143	-211	-68
2013-2014	0	-1	-1	114	5	4	13	136	-146	-10
Average	1	-2	-1	97	33	4	10	145	-175	-30









MBR0065 Page 1 of 1 9/2/2014 12:32:01PM